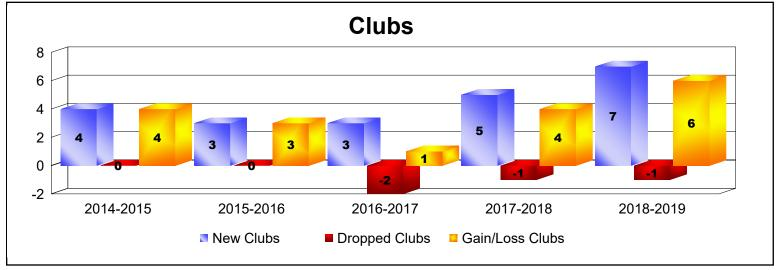
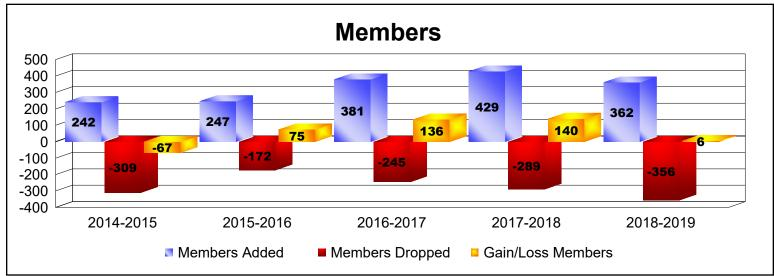
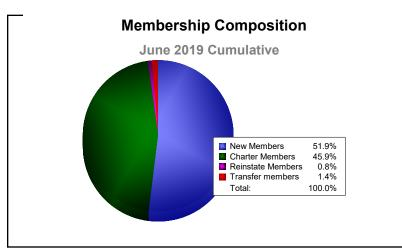
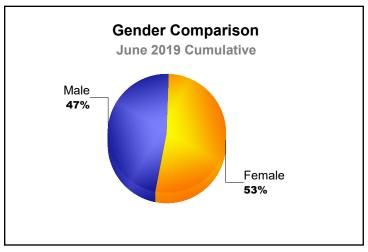
District M 1 As of June 2019 Cumulative

Year	New Clubs	Dropped Clubs	Gain/ Loss Clubs	New Members	Charter Members	Reinstate Members	Transfer Members	Total Member Added	Total Members Dropped	Gain/ Loss Members
2014-2015	4	0	4	119	117	4	2	242	-309	-67
2015-2016	3	0	3	169	74	4	0	247	-172	75
2016-2017	3	-2	1	284	91	4	2	381	-245	136
2017-2018	5	-1	4	281	134	12	2	429	-289	140
2018-2019	7	-1	6	188	166	3	5	362	-356	6
Average	4	-1	4	208	116	5	2	332	-274	58









MBR0065 Page 1 of 1 10/23/2019 1:29:27PM